


ASSEMBLY INSTRUCTION

D-SUB COVER









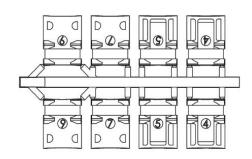


CONNECTORS

AMET-xx RS – ASSEMBLY INSTRUCTION

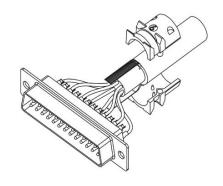
Drawing 1

Use two halves of strain relief. Different sizes can be mixed.



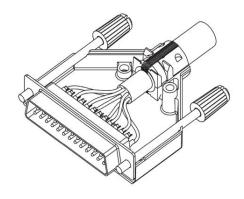
Drawing 3

Attach the strain relief around the cable.



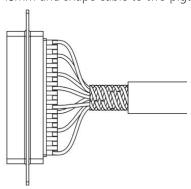
Drawing 5

Mount connector and cable into the shell.



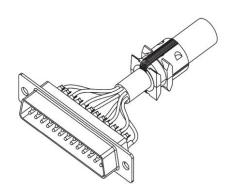
Drawing 2

Strip cable 18mm and shape cable to two pigtails.



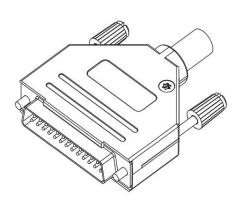
Drawing 4

Bend cable shielding back on outside of strain relief.



Drawing 6

Assemble the other half. Torque: 100 - 120 Ncm.













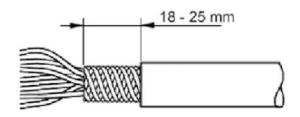


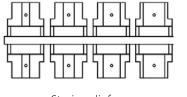
CONNECTORS

ACOV-SUB-xxMB40 – ASSEMBLY INSTRUCTION

Preparation

Prepare the cable by stripping 18-25 mm and shape the braid into two pigtails. If the cable has a drain wire, please leave about 55-60 mm to pull around the support clip.





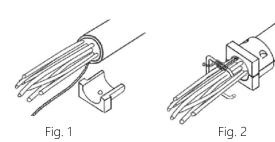


Strain relief

Support Clip

Foil cable with earth / drain wire:

Select the ferrule halves that most closely match the diameter of the cable. The halves of the strain reliefs do not need to match. Assemble the two halves around the cable and complete as shown in Fig. 2. Loop the earth wire preferably around the support clip. The earth wire can be insulated and extended to a contact on the connector if required.

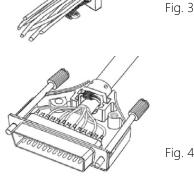


Braided Cable


For heavily braided cables, pigtail the braid and turn it back over the Ćlip as shown in Fig. 3.

For light braided cables, pigtail the braid and turn it back over the Clip in one direction only.

Mount connector and cable into the shell as shown in Fig. 4.







Assemble the other half. Torque: 150 - 200 Ncm



ASSMANN w/sw/components

A company of BCS GROUP

LEADING CUSTOMIZED CONNECTIVITY SOLUTIONS









Auf dem Schüffel 1, D-58513 Lüdenscheid, Germany

Phone: +49 (23 51) 5542 - 00

ASSMANN WSW components GmbH ASSMANN WSW components k.s. Zahradnicka 1135, SK 958 03 Partizanske. Slovakia

Phone: +421 (3874) 7 141 - 5

1840 W. Drake Drive, Suite 101, Tempe, AZ. 85283,

Phone: +1 (480) 897 - 7001

ASSMANN WSW components Inc. ASSMANN WSW components Ltd. Room 3A Jin Lian Xuan, Lotus Plaza No.126, De Zheng Zhong RD, Changan Town, Dongguan City, Guangdong 523847, China

Phone: +86 (769) 8 542 620 - 1